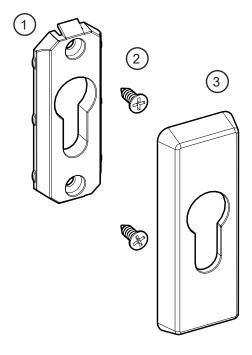
# Verta Euro Cylinder Escutcheon

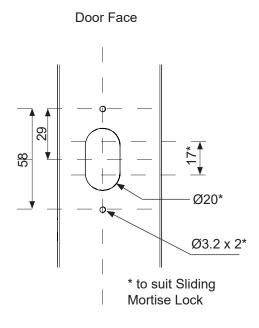


#### **Pack Contents:**

- 1. 2x Inner Escutcheons
- 2. 4 x No.8 x 12mm fixing screws
- 3. 2 x Outer Escutcheons

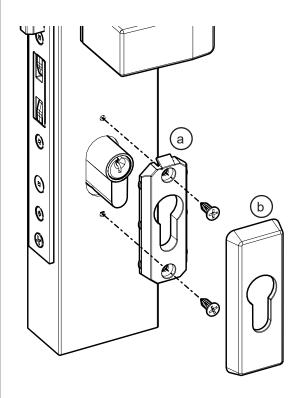


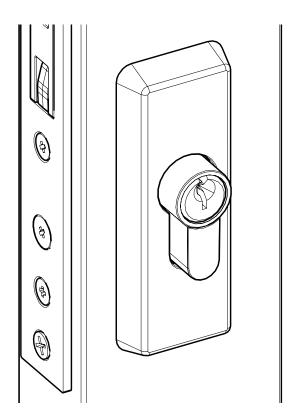
## 1. Door Preparation



## 2. Escutcheon fitment

- (a) Fit the Inner Escutcheon using 2x No.8 screws.
- (b) Snap the Outer Escutcheon onto the Inner Escutcheon.





#### Cleaning and Maintenance

Although stainless steel is very resistant to corrosion, factors exist which cause stainless steel to stain or discolour, impairing the overall look. This brown discolouration, also known as tea staining, does not affect the structural integrity or the longevity of the material and it can be controlled.

Any discolouration should be removed immediately or permanent discolouration and pitting of the surface could occur. In most cases, if attended to immediately, the product can be restored to its original condition.

The following are recommendations to prevent and/or remove discolouration:

- Wash Regularly In coastal or caustic environments stainless steel finishes may tea stain if not washed regularly to remove salt. Cleaning involves washing with a potable, low chloride water or washing with a neutral detergent followed by rinsing with potable water. If products are not regularly washed, pits may develop and the surface may be permanently damaged.
- Cleaning Most discolouration can be removed with a mild cleanser

(Ajax, Detol, Sugar Soap etc.) or a specialist stainless steel cleanser (3M Stainless Steel Cleanser, Goddard's Stainless Steel Cleaner, Revere Ware Stainless Steel Cleanser etc.) and a non scratch cleaning sponge or cloth.

• Apply potable clean water with the cleaning sponge and rub gently. If the mark does not shift, apply the specialist stainless steel cleanser and rub gently. An old toothbrush can be used to get into any difficult areas. The surface should then be thoroughly rinsed with potable clean water and buffed with a soft cloth.

NEVER rub across the grain as the finish may be spoiled, the stainless may lose its shine and the finish may pull threads from the cloth which may be difficult to remove.

NEVER use steel wool to clean stainless steel. Steel wool is usually made from carbon steel and the fragments left behind, as well as scratching the surface, will rust onto the stainless steel surface causing further damage. If a scourer is to be used, use a plastic scourer such as Scotchbrite or a stainless steel wool scourer.

For detailed information about caring and maintaining stainless steel, please refer to the Austral website

www.ausloc.com

Allegion (Australia) Pty Ltd Freephone: 1800 098 094 Email: auinfo@allegion.com www.ausloc.com Allegion (New Zealand) Limited Freephone: 0800 477 869 Email: nzinfo@allegion.com www.allegion.co.nz

